



SIGNPIK LETTERING COLLECTION

#### WE INSPIRE TO CREATE AMAZING PLACES



Our SignPik Lettering Collection is a curated range of products derived from over 20 years of industry experience.

This innovative range of finishes and manufacturing techniques gives our trade customers more lettering choice than ever, but in a simple and customer focused way.

Designed as an invaluable selling tool, our catalogue allows your customers to simply pick their preferred style, finish, font and size with ease and then our signage sales team will provide you with a quick price to ensure you remain competitive in the fast paced world of the signage industry. Unbranded catalogues are also available on request for our trade customers who rely on us to remain a confidential supplier. We are excited to support our clients with this exceptional lettering collection and we retain the Applelec promise to never sell directly to end users.

Tool co

Michael Crotch, Head of Signage

For our full bespoke signage range including our eco friendly signage products visit our dedicated website applelecsign.co.uk

Want to discuss how Applelec Sign can support you?

BOOK A MEETING >



#### Introducing Applelec SignPik Lettering Collection



Illuminated Finishes



Neon Finishes



Metal Finishes



Colour Finishes



# Unleash your individuality

Applelec SignPik allows your style to shine. This extensive range of products has been designed to complement your vision.



#### Convenience without compromise

The Applelec Sign team will work with you to provide professionals, timely, support to help achieve your aspiration in line with your budget.








#### Discover innovation

Applelec SignPik is distinguished by exceptional finishes and precision manufacturing to deliver a striking and unique impact.







#### Applelec assurance

Applelec SignPik combines over twenty years of industry expertise to form the range. It is fully supported with the Applelec Quality Guarantee and a 1 year UK Warranty.



## Illuminated Finishes

The luminosity of Applelec SignPik illuminated signs is flawless. These energy efficient, LED letters offer the versatility of either face or halo illumination in a range of colour and metal finishes.



# Face Illuminated

The striking and elegant effect of Applelec SignPik face illuminated letters is unprecedented. The wide choice of both LED colour options and metal returns provides a customised finish, which is tailored to suit your design.

The consistency of light is controlled with a detailed routered internal structure to the letter's acrylic faces, allowing wider distribution of light in tight crevices. A choice of 3000K warm white or 5000K cool white light is available on all products.



.

www.applelecsign.co.uk

#### **Obsidian**

A striking face illuminated letter.



The dark obsidian tone creates contrast against the illuminated face.



Illumination is available in two colour temperatures – 3000K warm white and 5000K cool white.



Obsidian Face	Illuminated	- Style 1	
---------------	-------------	-----------	--

Pick Your Style		Pick Your height (mm)
Style 1	Style 4	100
CI I 0*		150
Style 2*	STYLE 5	200
Style 3*	Style 6	250
		300
Style 7	Style 10	400
Style 8	Style 11	*Style not available in 100mm high
Style 9	Style 12	

Pick Your height (mm)
100
150
200
250
300
400

Pick Your depth (mm)	
30	
45	
60	


#### **Application Options**

Internal

Fixing	Options



# Polished Rose Gold



Pick Your Style		
Style 1	Style 4	
Style 2*	STYLE 5	
Style 3*	Style 6	
Style 7	Style 10	
Style 8	STYLE 11	
Style 9	Style 12	

Pick Your height (mm)	
100	
100	
150	
200	
250	
300	
400	

\*Style not available in 100mm high

Pick Your depth (mm)	
30	
45	
60	

#### **Application Options**

Internal

**Fixing Options** 



#### Brushed Rose Gold



Brushed Rose Gold Face Illuminated - Style 1

Pick Your Style		
Style 1	Style 4	
Style 2*	STYLE 5	
Style 3*	Style 6	
Style 7	Style 10	
Style 8	Style 11	
Style 9	Style 12	

Pick Your height (mm)
100
150
200
250
300
400

\*Style not available in 100mm high

Pick Your depth (mm)		
30		
45		
60		

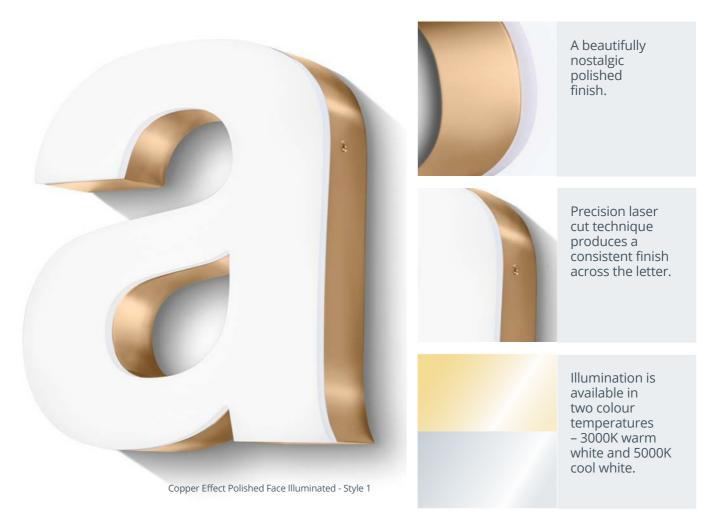
Application Options

Internal

**Fixing Options** 



# **Copper** Effect Polished



Pick Your Style		
Style 1	Style 4	
Style 2*	STYLE 5	
Style 3*	Style 6	
Style 7	Style 10	
Style 8	STYLE 11	
Style 9	Style 12	

Pick Your height (mm)
100
150
200
250
300
400
*Style not available in 100mm high

Pick Your depth (mm)	
30	
45	
60	

#### **Application Options**

Internal

**Fixing Options** 







- Style 1 Bronze Effect Brushed Face

013
Illuminated
<b>Finishes:</b>
Face

Pick Your	Style	Pick Your height (mm)
Style 1	Style 4	100
Chulo 2*	STYLE 5	150
Style 2*	STILE D	200
Style 3*	Style 6	250
C+]	Style 7 Style10	300
Style 7		400
Style 8	STYLE 11	*Style not available in 100mm high
Style 9	Style 12	

Pick Your height (mm)
100
150
200
250
300
400

Pick Your depth (mm)	
30	
45	
60	

Application Options

Internal

**Fixing Options** 



### **Polished** Stainless Steel



Pick Your	Style	Pick Your height (mm)
Style 1	Style 4	100
Shulo 2*	STYLE 5	150
Style 2*	STILE D	200
Style 3*	Style 6	250
Style 7 Style 10	CL 1. 10	300
	400	
Style 8	Style 11	*Style not available in 100mm high
Style 9	Style 12	

Pick Your height (mm)
100
150
200
250
300
400

F	Pick Your depth (mm)
	30
	45
	60

#### **Application Options**

Internal

**Fixing Options** 



#### Brushed Stainless Steel



Pick Your Style		
Style 1	Style 4	
Style 2*	STYLE 5	
Style 3*	Style 6	
Style 7	Style 10	
Style 8	STYLE 11	
Style 9	Style 12	

Pick Your height (mm)	
100	
150	
200	
250	
300	
400	
*Style not available in 100mm high	١

Pick Your depth (mm)	
30	
45	
60	

Application Options

Internal

**Fixing Options** 



# **Gold** Effect Polished



Pick Your Style		Pick Your height (mm)
Style 1	Style 4	100
Chulo 2*	STYLE 5	150
Style 2*	STILE D	200
Style 3*	Style 6	250
	GL 1. 40	300
Style 7	Style 10	400
Style 8	Style 11	*Style not available in 100mm high
Style 9	Style 12	

Pick Your height (mm)	
100	
100	_
150	_
200	_
250	_
300	_
400	_

Pic	k Your depth (mm)	
	30	
	45	
	60	

#### **Application Options**

Internal

**Fixing Options** 



## Gold Effect Brushed



Gold Effect Brushed Face Illuminated - Style 1

Pick Your Style		
Style 1	Style 4	
Style 2*	STYLE 5	
Style 3*	Style 6	
Style 7	Style 10	
Style 8	Style 11	
Style 9	Style 12	

Pick Your height (mm)
100
150
200
250
300
400

\*Style not available in 100mm high

Pick Your depth (mm)			
30			
45			
60			

Application Options

Internal

**Fixing Options** 



## Painted face illuminated



Pick Your Style		
Style 1	Style 4	
Style 2*	STYLE 5**	
Style 3*	Style 6**	
Style 7	Style 10	
Style 8**	STYLE 11	
Style 9	Style 12	

Pick Your height (mm)	Pick Y
100	
100	 
150	 
200	 
250	
300	
400	

\*Style not available in 100mm or 150mm high \*\*Style not available in 100mm high

k Your depth (mm)	Ap
30	Inter
45	
60	
	Stud

Ann	lication	Options
ADD	lication	ODLIOUS

rnal

#### **Fixing Options**

d



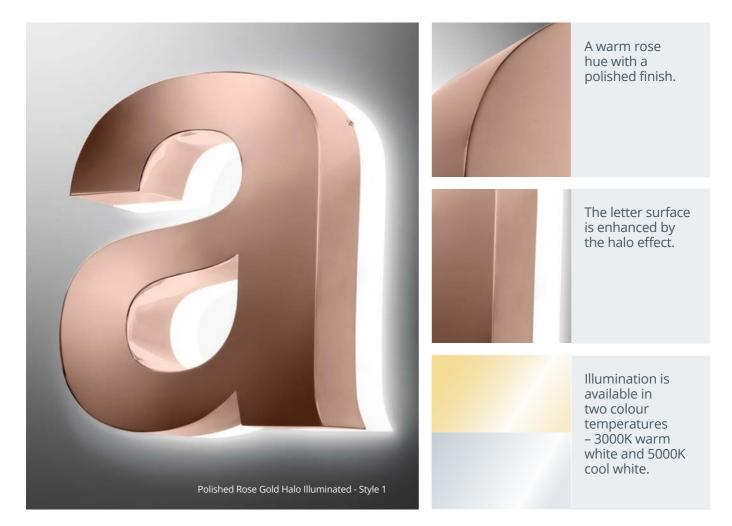
### Halo Illumination

The elegance of halo illumination enhances the appearance of lettering complementing any design with refinement and sophistication. Applelec SignPik halo illumination diffuses the light produced by the LEDs through an acrylic base to produce a beautiful consistent glow on all surfaces without the LEDs being visible. The discreet edge illumination allows for a smooth, uniform glow of light around the whole perimeter of the lettering. The construction comprises of a closed acrylic base excluding any shadowing, and allowing the letter to be mounted flush to the surface.





### Polished Rose Gold

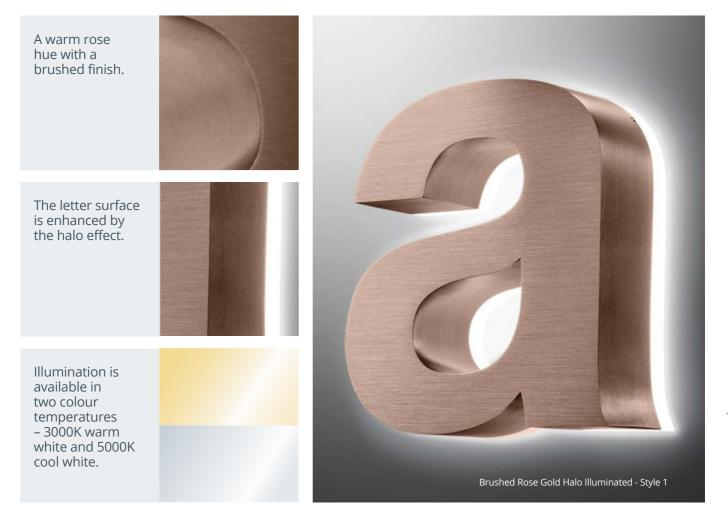


Pick Your	Style	Pick Your height (mm)	Pick Your depth (mm)	Application Options
Style 1	Style 4	100	30	Internal
CL 1. 0*		150	45	-
Style 2*	STYLE 5	200	60	Fixing Options
Style 3*	Style 6	250		Stud
	CI 1 40	300		
Style 7	Style 10	400		
Style 8	STYLE 11	*Style not available in 50mm high		

Style 9 Style 12

www.applelecsign.co.uk	applele
	appicit

#### Brushed Rose Gold



Pick Your Style	
Style 1	Style 4
Style 2*	STYLE 5
Style 3*	Style 6
Style 7	Style 10
Style 8	STYLE 11
Style 9	Style 12

Pick Your height (mm)
100
150
200
250
300
400

\*Style not available in 50mm high

Pick Your depth (mm)	
	30
	45
	60

Application Options

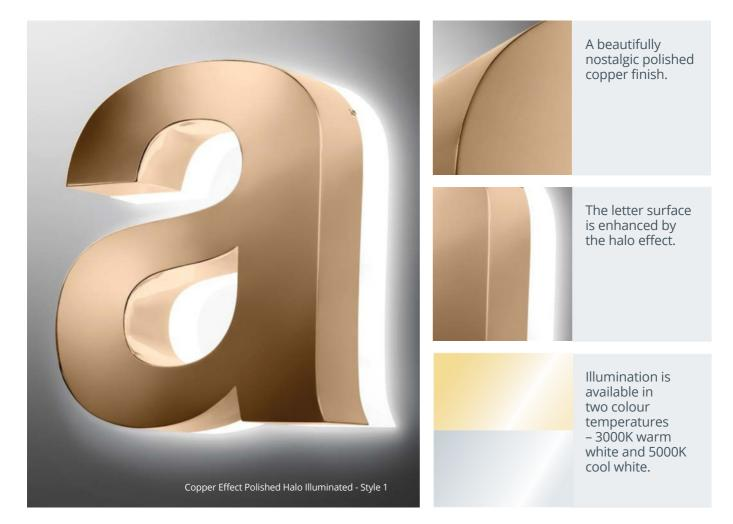
Internal

**Fixing Options** 





# **Copper** Effect Polished



Pick Your Style		
Style 1	Style 4	
Style 2*	STYLE 5	
Style 3*	Style 6	
Style 7	Style 10	
Style 8	STYLE 11	
Style 9	Style 12	

Pick \	Your height (mm)
	100
	150
	200
	250
	300
	400
*Stvle	not available in 50mm hig

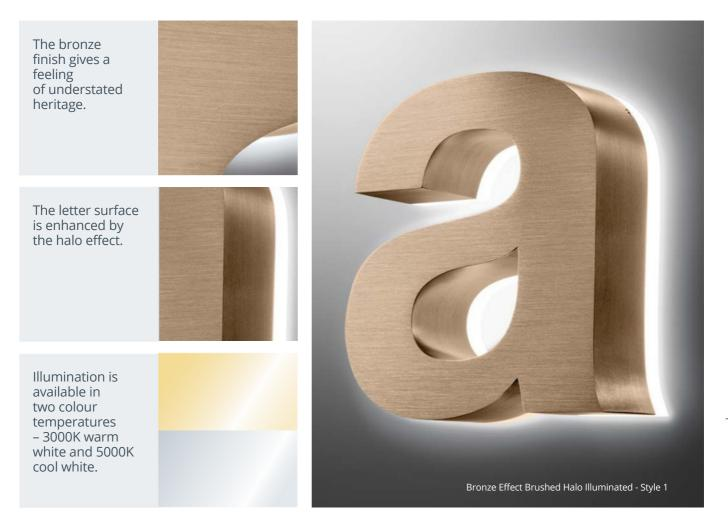
#### **Application Options**

Internal

**Fixing Options** 



#### Bronze Effect Brushed



Pick Your Style	
Style 1	Style 4
Style 2*	STYLE 5
Style 3*	Style 6
Style 7	Style 10
Style 8	STYLE 11
Style 9	Style 12

Pick Your height (mm)
100
150
200
250
300
400

\*Style not available in 50mm high

ł	Pick Your depth (mm)	
	30	
	45	
	60	

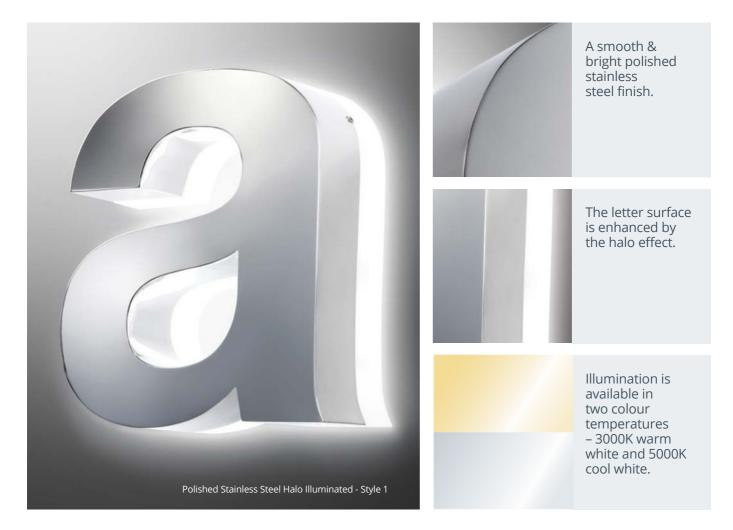
**Application Options** 

Internal

**Fixing Options** 



### Polished Stainless Steel



Pick Your Style		
Style 1	Style 4	
Style 2*	STYLE 5	
Style 3*	Style 6	
Style 7	Style 10	
Style 8	STYLE 11	
Style 9	Style 12	

Pick Your height (mm)
100
150
200
250
300
400
400 *Style not available in 50mm hig

Ρ	Pick Your depth (mm)	
	30	
_	45	_
	60	
		_

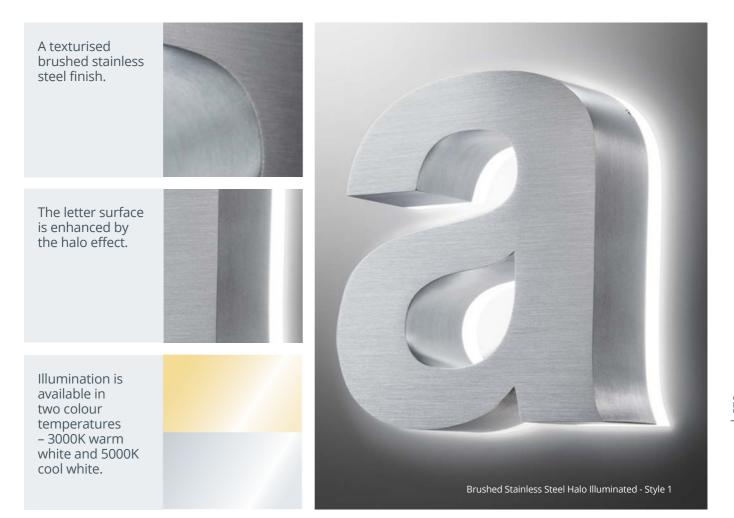
**Application Options** 

Internal

**Fixing Options** 



#### Brushed Stainless Steel



Pick Your Style	
Style 1	Style 4
Style 2*	STYLE 5
Style 3*	Style 6
Style 7	Style 10
Style 8	STYLE 11
Style 9	Style 12

Pick Your height (mm)
100
150
200
250
300
400

\*Style not available in 50mm high

l	Pick Your depth (mm)	
	30	
	45	-
	60	

Application Options

Internal

**Fixing Options** 





#### **Gold** Effect Polished



Pick Your	Style	Pick Your height (mm)	Pick Your depth (mm)	Application Options
Style 1	Style 4	100	30	Internal
	-	150	45	-
Style 2*	STYLE 5	200	60	Fixing Options
Style 3*	Style 6	250		Stud
o. 1. 7	Ct-1- 10	300		
Style 7	Style 10	400		
Style 8	Style 11	*Style not available in 50mm high		

Style 9 Style 12

applelec

# Gold Effect Brushed



Pick Your Style	
Style 1	Style 4
Style 2*	STYLE 5
Style 3*	Style 6
Style 7	Style 10
Style 8	STYLE 11
Style 9	Style 12

Pick Your height (mm)
100
150
200
250
300
400

\*Style not available in 50mm high

F	Pick Your depth (mm)	
	30	
	45	
	60	

Application Options

Internal

**Fixing Options** 



### Obsidian



Pick Your Style	
Style 1	Style 4
Style 2*	STYLE 5
Style 3*	Style 6
Style 7	Style 10
Style 8	STYLE 11
Style 9	Style 12

Pick Your height (mm)
100
150
200
250
300
400

\*Style not available in 50mm high

Pick Your depth (mm)	
30	
45	
60	

#### **Application Options**

Internal

**Fixing Options** 



## Painted



Pick Your Style		
Style 1	Style 4	
Style 2*	STYLE 5	
Style 3*	Style 6	
Style 7	Style 10	
Style 8	STYLE 11	
Style 9	Style 12	

Pick Your height (mm)
100
100
150
200
250
300
400

\*Style not available in 50mm high

Pick Your depth (mm)		
	30	
	45	
	60	

**Application Options** 

Internal

**Fixing Options** 



# Neon Finishes

This beautifully striking effect removes the risks associated with traditional neon signs. Applelec SignPik neon signs are low voltage, safe to touch, easy to install and robust.

This option offers the glass tube appearance of clear or frosted retro neon lighting. The rounded face of the lettering gives a crystalline illusion to the eye, retaining that retro neon style. This is further enhanced by the light refraction of the oval prism face, transferred from the energy efficient LED light source.



# Clear Glass Neon Effect

The clarity of light and impact of the Applelec SignPik clear neon effect is as eye-catching as it is distinctive. The rounded, polished clear acrylic face beautifully achieves a neon effect.





#### Obsidian



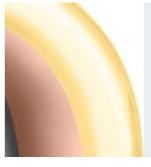
Pick Your Style	Pick Your height (mm)	Pick Your depth (mm)	Application Options
Style 13	100	30	Internal
-	150	45	
Style 14	200	60	Fixing Options
	250		Stud



### Polished Rose Gold



Polished Rose Gold Clear Neon Illuminated - Style 14



A striking retro clear glass neon style.



The warm rosy hue of the rose gold enhances the illuminated face.



Pick Your Style	Pick Your height (mm)	Pick Your depth (mm)	Application Options
Style 13	100	30	Internal
-	150	45	
Style 14	200	60	Fixing Options
	250		Stud



### Brushed Rose Gold




	035
	Neon Finishes: Clear

Pick Your Style	Pick Your height (mm)	Pick Your depth (mm)	Application Options
Style 13	100	30	Internal
	150	45	
Style 14	200	60	Fixing Options
	250		Stud



# **Copper** Effect Polished



Pick Your Style	Pick Your height (mm)	Pick Your depth (mm)	Application Options
Style 13	100	30	Internal
-	150	45	
Style 14	200	60	Fixing Options
	250		Stud



www.applelecsign.co.uk

### Bronze Effect Brushed



Pick Your Style	Pick Your height (mm)	Pick Your depth (mm)	Application Options
Style 13	100	30	Internal
-	150	45	
Style 14	200	60	Fixing Options
	250		Stud



### Polished Stainless Steel



Polished Stainless Steel Clear Neon Illuminated - Style 14



A striking retro clear glass neon style.



The neon is enhanced with a smooth & bright stainless steel finish.



Pick Your Style	Pick Your height (mm)	Pick Your depth (mm)	Application Options
Style 13	100	30	Internal
-	150	45	
Style 14	200	60	Fixing Options
	250		Stud



### Brushed Stainless Steel



Brushed Stainless Steel Clear Neon Illuminated - Style 14

Pick Your Style	Pick Your height (mm)	Pick Your depth (mm)	Application Options
Style 13	100	30	Internal
-	150	45	
Style 14	200	60	Fixing Options
	250		Stud



### **Gold** Effect Polished



Gold Effect Polished Clear Neon Illuminated - Style 14



A striking retro clear glass neon style.



The light from the neon is beautifully complemented by a polished gold finish.



Pick Your Style	Pick Your height (mm)	Pick Your depth (mm)	Application Options
Style 13	100	30	Internal
	150	45	
Style 14	200	60	Fixing Options
	250		Stud



## Gold Effect Brushed

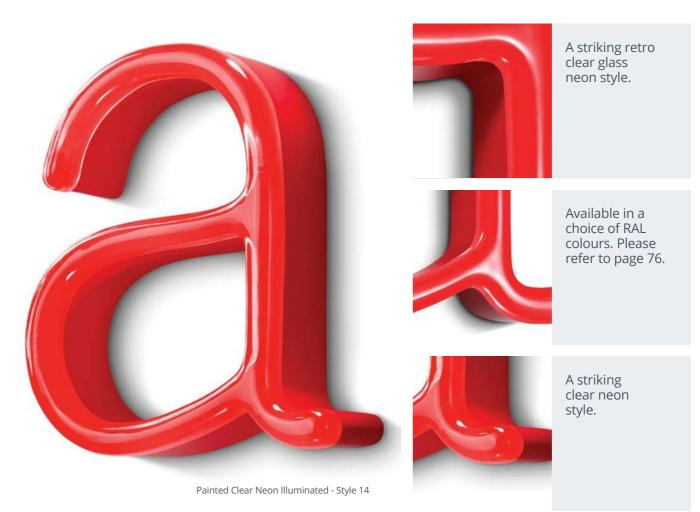


Gold Effect Brushed Clear Neon Illuminated - Style 14

Pick Your Style	Pick Your height (mm)	Pick Your depth (mm)	Application Options
Style 13	100	30	Internal
-	150	45	
Style 14	200	60	Fixing Options
	250		Stud



### Painted



Pick Your Style	Pick Your height (mm)	Pick Your depth (mm)	Application Options
Style 13	100	30	Internal
-	150	45	
Style 14	200	60	Fixing Options
	250	-	Stud



www.applelecsign.co.uk

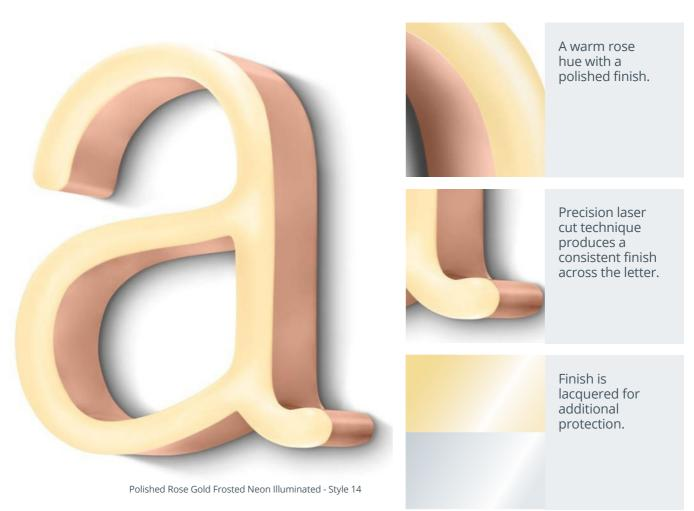
# Frosted Glass Neon Effect

The diffused beauty of the frosted neon effect delivers the classic neon impact but with a sophisticated twist.



www.applelecsign.co.uk

### Polished Rose Gold



Pick Your Style	Pick Your height (mm)	Pick Your depth (mm)	Application Options
Style 13	100	30	Internal
-	150	45	
Style 14	200	60	Fixing Options
	250	_	Stud



### Brushed Rose Gold



Pick Your Style	Pick Your height (mm)	Pick Your depth (mm)	Application Options
Style 13	100	30	Internal
-	150	45	
Style 14	200	60	Fixing Options
	250		Stud



### **Copper** Effect Polished



Copper Effect Polished Frosted Neon Illuminated - Style 14



A soft attractive glow is created through frosted neon.



The neon is enhanced with the polished copper finish to create a beautifully nostalgic effect.

Illumination is available in two colour temperatures – 3000K warm white and 5000K cool white.

Pick Your Style	Pick Your height (mm)	Pick Your depth (mm)	Application Options
Style 13	100	30	Internal
-	150	45	
Style 14	200	60	Fixing Options
	250		Stud



### Bronze Effect Brushed

A soft attractive glow is created through frosted neon.



The bronze finish gives a feeling of heritage which is striking when combined with the neon effect.



Illumination is available in two colour temperatures – 3000K warm white and 5000K cool white.



Bronze Effect Brushed Frosted Neon Illuminated - Style 14


Pick Your Style	Pick Your height (mm)	Pick Your depth (mm)	Application Options
Style 13	100	30	Internal
-	150	45	
Style 14	200	60	Fixing Options
	250		Stud



### Polished Stainless Steel



Polished Stainless Steel Frosted Neon Illuminated - Style 14






Pick Your Style	Pick Your height (mm)	Pick Your depth (mm)	Application Options
Style 13	100	30	Internal
_	150	45	
Style 14	200	60	Fixing Options
	250		Stud



### Brushed Stainless Steel



Brushed Stainless Steel Frosted Neon Illuminated - Style 14

049
<b>Neon Finishes: Frosted</b>

Pick Your Style	Pick Your height (mm)	Pick Your depth (mm)	Application Options
Style 13	100	30	Internal
	150	45	
Style 14	200	60	Fixing Options
	250		Stud





### **Gold** Effect Polished



Gold Effect Polished Frosted Neon Illuminated - Style 14



A soft attractive glow is created through frosted neon.



The elegant polished gold finish creates a striking impact when combined with the neon.



Pick Your Style	Pick Your height (mm)	Pick Your depth (mm)	Application Options
Style 13	100	30	Internal
-	150	45	
Style 14	200	60	Fixing Options
	250		Stud



### Gold Effect Brushed

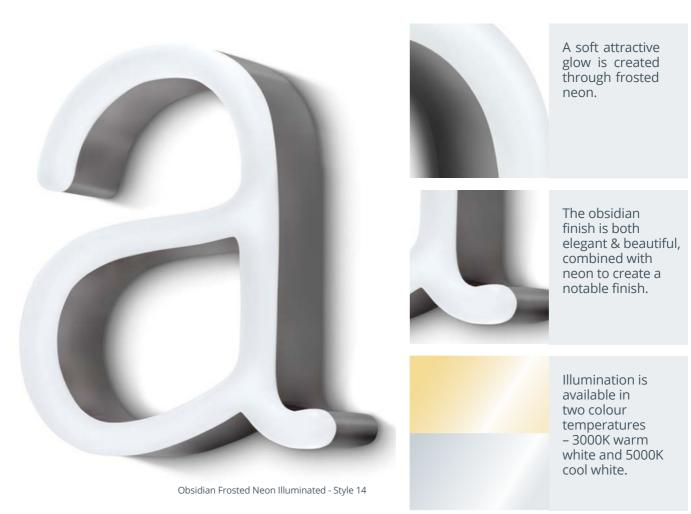


Gold Effect Brushed Frosted Neon Illuminated - Style 14

Pick Your Style	Pick Your height (mm)	Pick Your depth (mm)	Application Options
Style 13	100	30	Internal
-	150	45	
Style 14	200	60	Fixing Options
	250	_	Stud



### Obsidian



Pick Your Style	Pick Your height (mm)	Pick Your depth (mm)	Application Options
Style 13	100	30	Internal
	150	45	
Style 14	200	60	Fixing Options
	250		Stud



www.applelecsign.co.uk

### Painted

The neon colour is matched to the painted finish.

Available in a choice of RAL colours. Please refer to page 76.



Powder-coated stainless steel produces a consistent, high quality finish.





Painted Frosted Neon Illuminated - Style 14

Pick Your Style	Pick Your height (mm)	Pick Your depth (mm)	Application Options
Style 13	100	30	Internal
-	150	45	
Style 14	200	60	Fixing Options
	250		Stud



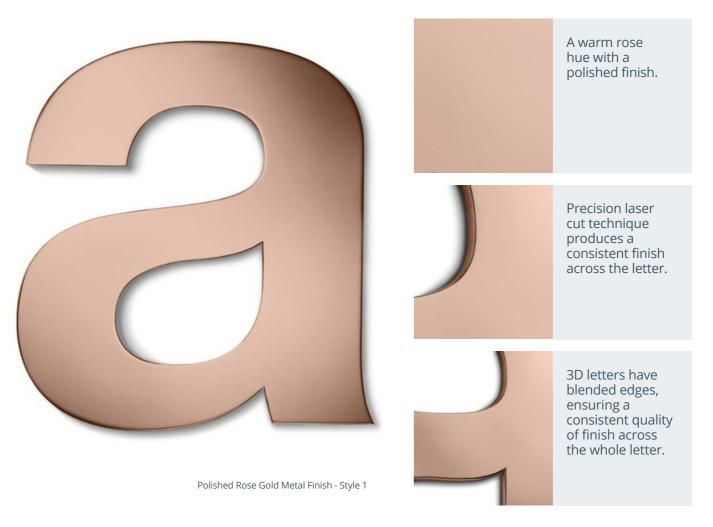
### **Metal Finishes**

These classic designs deliver instant impact with the beautiful detail of their finish.

The polished edge of the flat-cut and blended edge of the built-up finish distinguishes the quality and elegance of the letters.



### Polished Rose Gold



Pick Your	Style	Pick Your height (mm)	Pick Your depth (mm)	Application Options
Style 1	Style 4	50	1.5	Internal
Chula 2		100	3	External
Style 2	STYLE 5	150	5	Fixing Options
Style 3	Style 6	200	10	Stud
		250	20	Tape available for:
Style 7	Style 10	300	30	<ul> <li>1.5mm depth</li> </ul>
Style 8	STYLE 11	400	45	<ul> <li>3mm depth</li> </ul>
Style 9	Style 12		60	<ul> <li>5mm depth</li> </ul>



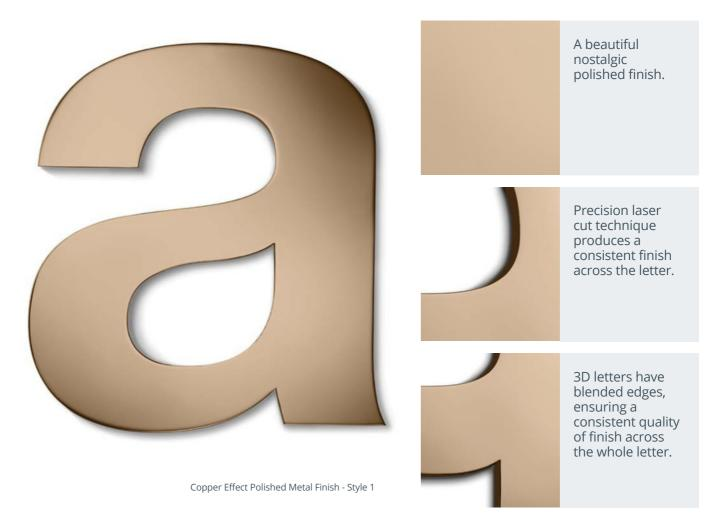
### Brushed Rose Gold



Brushed Rose Gold Metal Finish - Style 1


Pick Your	Style	Pick Your height (mm)	Pick Your depth (mm)	Application Options
Style 1	Style 4	50	1.5	Internal
Chula 2		100	3	External
Style 2	STYLE 5	150	5	Fixing Options
Style 3	Style 6	200	10	Stud
		250	20	Tape available for:
Style 7	Style 10	300	30	• 1.5mm depth
Style 8	STYLE 11	400	45	• 3mm depth
Style 9	Style 12		60	• 5mm depth





Pick Your	Style	Pick Your height (mm)	Pick Your depth (mm)	Application Options
Style 1	Style 4	50	1.5	Internal
Chula 2		100	3	External
Style 2	STYLE 5	150	5	Fixing Options
Style 3	Style 6	200	10	Stud
		250	20	Tape available for:
Style 7	Style 10	300	30	• 1.5mm depth
Style 8	STYLE 11	400	45	3mm depth
Style 9	Style 12		60	• 5mm depth

### Bronze Effect Brushed



Bronze Effect Brushed Metal Finish - Style 1


Pick Your	Style	Pick Your height (mm)	Pick Your depth (mm)	Application Options
Style 1	Style 4	50	1.5	Internal
Chula 2		100	3	External
Style 2	STYLE 5	150	5	Fixing Options
Style 3	Style 6	200	10	Stud
		250	20	Tape available for:
Style 7	Style 10	300	30	<ul> <li>1.5mm depth</li> </ul>
Style 8	STYLE 11	400	45	3mm depth
2			60	• 5mm depth
Style 9	Style 12			Shini deput



### Polished Stainless Steel



Polished Stainless Steel Metal Finish - Style 1





3D letters have blended edges, ensuring a consistent quality of finish across the whole letter.

across the letter.

Pick Your	Style	Pick Your height (mm)	Pick Your depth (mm)	Application Options
Style 1	Style 4	50	1.5	Internal
Chulo 2		100	3	External
Style 2	STYLE 5	150	5	Fixing Options
Style 3	Style 6	200	10	Stud
		250	20	Tape available for:
Style 7	Style 10	300	30	• 1.5mm depth
Style 8	STYLE 11	400	45	3mm depth
Style 9	Style 12		60	• 5mm depth



### **Brushed** Stainless Steel



Brushed Stainless Steel Metal Finish - Style 1

Pick Your	Style	Pick Your height (mm)	Pick Your depth (mm)	Application Options
Style 1	Style 4	50	1.5	Internal
Chula 2		100	3	External
Style 2	STYLE 5	150	5	Fixing Options
Style 3	Style 6	200	10	Stud
		250	20	Tape available for:
Style 7	Style 10	300	30	<ul> <li>1.5mm depth</li> </ul>
Style 8	STYLE 11	400	45	• 3mm depth
Style 9	Style 12		60	• 5mm depth







### **Gold** Effect Polished



Pick Your Style		Pick Your height (mm)	Pick Your depth (mm)	Application Options
Style 1	Style 4	50	1.5	Internal
Chulo 2		100	3	External
Style 2	STYLE 5	150	5	Fixing Options
Style 3	Style 6	200	10	Stud
		250	20	Tape available for:
Style 7	Style 10	300	30	• 1.5mm depth
Style 8	STYLE 11	400	45	• 3mm depth
5			60	• 5mm depth
Style 9	Style 12			• Smindepti



### Gold Effect Brushed



Gold Effect Brushed Metal Finish - Style 1

Pick Your Style		Pick Your height (mm)	Pick Your depth (mm)	Application Options
Style 1	Style 4	50	1.5	Internal
		100	3	External
Style 2	STYLE 5	150	5	Fixing Options
Style 3	Style 6	200	10	Stud
	GL 1. 40	250	20	Tape available for:
Style 7	Style 10	300	30	• 1.5mm depth
Style 8	STYLE 11	400	45	• 3mm depth
-	_		60	. Emm donth
Style 9	Style 12			• 5mm depth



# **Colour Finishes**

The versatility of the coloured finishes liberate design restrictions, providing endless opportunities for creativity. The unique grained and brushed detail achieved through the polished, lacquered and painted finish is both distinctive and striking.



# Anodised Purple



S
ă
2
<u> </u>
2
Ē
.=
ΪĒ.
<u> </u>
0
_
0
Ŭ
-
10
066
ð
$\sim$

Pick Your	Style	Pick Your height (mm)	Pick Your depth (mm)	Applica
Style 1	Style 4	50	1.5	Internal
		100	3	External
Style 2	STYLE 5	150	5	Fix
Style 3	Style 6	200	10	Stud
		250		Tape av
Style 7	Style 10	300		• 1.5n
Style 8	STYLE 11	400		• 3mn
Style 9	Style 12			• 5mn

#### ation Options

ixing Options

vailable for:

- mm depth
- nm depth
- nm depth



### Anodised Green



Anodised Green Colour Finish - Style 1

Pick Your	Style	Pic
Style 1	Style 4	
Style 2	STYLE 5	
Style 3	Style 6	
Style 7	Style 10	
Style 8	STYLE 11	
Style 9	Style 12	

Pick Your height (mm)	
50	
100	
150	
200	
250	
300	
400	

Pick Your depth (mm)		
1.5		
3		
5		
10		

#### Application Options

Internal

External

**Fixing Options** 

Stud

- 1.5mm depth
- 3mm depth
- 5mm depth



### Anodised Blue



Pick Your Style		Pick Your height (mm)
Style 1	Style 4	50
Chula 2		100
Style 2	STYLE 5	150
Style 3	Style 6	200
		250
Style 7	Style 10	300
Style 8	STYLE 11	400
Style 9	Style 12	

Pick Your depth (mm)		
4 5		
1.5		
3		
5		
10		

#### **Application Options**

Internal

External

**Fixing Options** 

Stud

Tape available for:

• 1.5mm depth

- 3mm depth
- 5mm depth



### Anodised Rose



Anodised Rose Colour Finish - Style 1

Pick Your	Style	Pick
Style 1	Style 4	
Style 2	STYLE 5	
Style 3	Style 6	
Style 7	Style 10	
Style 8	STYLE 11	
Style 9	Style 12	

Pick Your height (mm)	
50	
100	
150	_
200	_
250	
300	_
400	

Pick Your depth (mm)		
1.5		
3	_	
5	_	
10		
	_	

#### **Application Options**

Internal

External

**Fixing Options** 

Stud

- 1.5mm depth
- 3mm depth
- 5mm depth



### Anodised Black



Pick Your	Style	Pi		
Style 1	Style 4			
Style 2	STYLE 5			
Style 3	Style 6	_		
Style 7	Style 10			
Style 8	STYLE 11	_		
Style 9	Style 12			

Pick Your height (mm)		P
50		
100	_	_
150		_
200		
250		
300		
400		

Pick Your depth (mm)			
1.5			
3			
5			
10			

#### **Application Options**

Internal

External

**Fixing Options** 

Stud

- 1.5mm depth
- 3mm depth
- 5mm depth



### Anodised Gold



Anodised Gold Colour Finish - Style 1

Pick Your	Style	F
Style 1	Style 4	_
Style 2	STYLE 5	_
Style 3	Style 6	_
Style 7	Style 10	_
Style 8	STYLE 11	_
Style 9	Style 12	

Pick Your height (mm)	
50	
100	
150	_
200	
250	
300	_
400	

Pick Your depth (mm)			
1.5			
3			
5			
10			

#### **Application Options**

Internal

#### External

**Fixing Options** 

#### Stud

- 1.5mm depth
- 3mm depth
- 5mm depth



### Anodised Silver



Pick Your	Style	Pick Your height (mm)	Pick Your depth (mm)	Application Options
Style 1	Style 4	50	1.5	Internal
		100	3	External
Style 2	STYLE 5	150	5	Fixing Options
Style 3	Style 6	200	10	Stud
		250		Tape available for:
Style 7	Style 10	300		• 1.5mm depth
Style 8	STYLE 11	400		• 3mm depth
Style 9	Style 12			• 5mm depth



### Anodised Bronze



Pick Your	Diele	
FICK YOU	Pick	
Style 1	Style 4	
Style 2	STYLE 5	
Style 3	Style 6	
Style 7	Style 10	
Style 8	STYLE 11	
Style 9	Style 12	

Pick Your height (mm)	
50	
100	
150	
200	
250	
300	
400	

Pick Your depth (mm)				
1.5				
3				
5				
10				

#### Application Options

Internal

External

**Fixing Options** 

Stud

- 1.5mm depth
- 3mm depth
- 5mm depth



### Obsidian



Pick Your	Style	Pick Your height (mm)	Pick Your depth (mm)	Application Options
Style 1	Style 4	50	1.5	Internal
Chula 2		100	3	External
Style 2	STYLE 5	150	5	Fixing Options
Style 3	Style 6	200	10	Stud
		250	20	Tape available for:
Style 7	Style 10	300	30	• 1.5mm depth
Style 8	STYLE 11	400	45	• 3mm depth
2			60	<ul> <li>5mm depth</li> </ul>
Style 9	Style 12			• Sminuepui



### Painted



Pick Your	Style	Pick Your height (mm)	Pick Your depth (mm)	Application Options
Style 1	Style 4	50	1.5	Internal
Chulo 2		100	3	External
Style 2	STYLE 5	150	5	Fixing Options
Style 3	Style 6	200	10	Stud
		250	20	Tape available for:
Style 7	Style 10	300	30	• 1.5mm depth
Style 8	STYLE 11	400	45	• 3mm depth
Sémio 0	Style 12		60	• 5mm depth
Style 9	Style 12			I



# Paint/RAL

90229023

Your specific choice of painted finishes can be colour matched by selecting the following RAL codes.



076 | Paint/RAI

www.applelecsign.co.uk

# Styles Available

Block Style 1	abcdefghijklmnopqrstuvwxyz ABCDEFGHIJKLMNOPQRSTUVWXYZ
Style 2	abcdefghijklmnopqrstuvwxyz ABCDEFGH1]KLMNOPQRSTUVWXYZ
Style 3	abcdefghijklmnopqrstuvwxyz ABCDEFGHIJKLMNOPQRSTUVWXYZ
Style 4	abcdefghijklmnopqrstuvwxyz ABCDEFGHIJKLMNOPQRSTUVWXYZ
Style 5 Only available in uppercase	ABCDEFGHIJKLMNOPQRSTUVWXYZ
Style 6	abcdefghijklmnopqrstuvwxyz ABCDEFGHIJKLMNOPQRSTUVWXYZ
Serif Style 7	abcdefghijklmnopqrstuvwxyz ABCDEFGHIJKLMNOPQRSTUVWXYZ
Style 8	abcdefghijklmnopqrstuvwxyz ABCDEFGHIJKLMNOPQRSTUVWXYZ
Style 9	abcdefghijklmnopqrstuvwxyz ABCDEFGHIJKLMNOPQRSTUVWXYZ
Style 10	abcdefghijklmnopqrstuvwxyz ABCDEFGHIJKLMNOPQRSTUVWXYZ
Style 11	ABCDEFGHIJKLMNOPQRSTUVWXYZ Abcdefghijklmnopqrstuvwxyz
Style 12	abcdefghijklmnopqrstuvwxyz ABCDEFGHIJKLMNOPQRSTUVWXYZ
Neon	
Style 13	abcdefghijklmnopqrstuvwxyz ABCDEFGHIJKLMNOPQRSTUVWXYZ
Style 14	abcdefghijklmnopqrstuvwxyz ABCDEFGHIJKLMNOPQRSTUVWXYZ

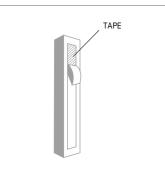


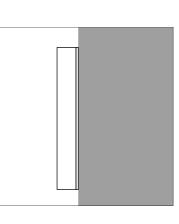



# **Fixings**, Application in coastal areas & Colour temperatures

Available fixing options are specific to the product and are specified on the individual pages.

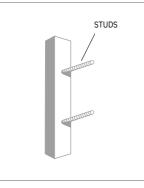
Flush fitting example: Tape

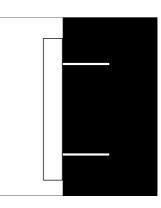







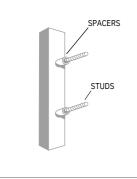
### Flush fitting example: Stud

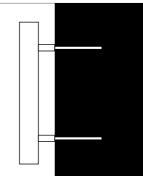







#### Offset fitting example: Stud with spacer







Please note: spacers are not supplied but can be used to offset the lettering from the mounting surface.

### Application in coastal areas

Applelec SignPik products are not suitable for external use within 1 mile of the coast. For application within 1 mile of coastal areas, a 316 steel upgrade must be applied and could be subject to a surcharge. Contact your Applelec SignPik partner to discuss.

### Colour temperatures

Illuminated and neon products are available in two colour temperatures – 3000K warm white and 5000K cool white.

Where an illuminated product is ordered with a painted finish, the light colour can be specified to match the RAL colour.





# Bespoke signage solutions

Applelec have over 20 years of experience manufacturing bespoke signage solutions. We have and always will only supply to specialist, approved partners.

### Want to make an alteration to an Applelec SignPik product...?

If your signage requirements are a little different to the Applelec SignPik range, you can ask your preferred partner to provide a quotation and timescale for bespoke alternatives, such as different sizes or fonts.

### Need a completely custom made signage solution...?

For any signage solution, even completely unique and bespoke designs, our experienced team will work with your preferred partner to deliver your signage requirements with excellence.

Our comprehensive range of signage solutions includes fabricated signage, plaques and plates, sign trays, totems and monoliths.

### **Bespoke Sigage Solutions**

#### Pop by our Yorkshire factory for a tour

Our insightful factory tour showcases our 6 acre manufacturing facilities, giving you a better understanding of our capabilities, services, workforce, as well as our vast product range from bespoke signage, lighting to eco products and more.

This also gives us an opportunity to discuss your needs and ways in which we can support you.

You will walk away with a selection of brochures, samples (where applicable) and confidence in Applelec as your trusted trade supplier. If that's not enough, refreshments are on us too.

#### **BOOK TODAY**



















Get in touch to discuss your latest projects: sales@applelec.co.uk 01274 774 477 applelecsign.co.uk

BOOK A MEETING >









Sign Design Society

